Modeling and Simulating Chemical Reactions*

Desmond J. Higham[†]

Abstract. Many students are familiar with the idea of modeling chemical reactions in terms of ordinary differential equations. However, these deterministic reaction rate equations are really a certain large-scale limit of a sequence of finer-scale probabilistic models. In studying this hierarchy of models, students can be exposed to a range of modern ideas in applied and computational mathematics. This article introduces some of the basic concepts in an accessible manner and points to some challenges that currently occupy researchers in this area. Short, downloadable MATLAB codes are listed and described.

Key words. birth-and-death process, chemical master equation, chemical Langevin, Euler-Maruyama, Gillespie, kinetic Monte Carlo, law of mass action, Michaelis-Menten, reaction rate equation, stochastic simulation algorithm, stoichiometric vector, tau-leaping

AMS subject classifications. $80A30,\ 60H10$

DOI. 10.1137/060666457

- **I. Motivation.** Our aim here is to use chemical reaction modeling as a means to illustrate three relevant and widely applicable ideas.
 - 1. Mathematical models must rely on *modeling assumptions*, and the appropriateness of a model depends entirely on the appropriateness of these assumptions.
 - 2. Complex systems are typically too expensive to simulate in complete detail. Hence, there is a need for *multiscale* models and corresponding computational algorithms that, to maximize efficiency, can adaptively operate at the most coarse-grained level possible.
 - 3. Continuous-valued, deterministic differential equations generally arise from discrete (particle-based) probabilistic models, and moving between these two extremes is often a subtle and poorly understood business.

We also believe in a fourth principle.

4. The best way to learn about a computational algorithm is to understand and experiment with a simple code.

Hence, focusing on a concrete example, we list short MATLAB programs that illustrate the three main modeling regimes in chemical kinetics. These may be downloaded from

http://www.maths.strath.ac.uk/~aas96106/algfiles.html.

Slightly longer versions of the programs that produced the figures in this article are also available there.

^{*}Received by the editors July 31, 2006; accepted for publication (in revised form) March 2, 2007; published electronically May 5, 2008. This work was supported by EPSRC grant GR/S62383/01. http://www.siam.org/journals/sirev/50-2/66645.html

[†]Department of Mathematics, University of Strathclyde, Glasgow G1 1XH, UK.

This treatment should be accessible to students who have been exposed to standard first- or second-year undergraduate classes on calculus and numerical methods. We also assume a familiarity with basic concepts from probability, in particular, expected value, variance, density functions, and uniformly and normally distributed random variables. Since typical readers are likely to be less familiar with probability and stochastic simulation than with applied mathematics and differential equations, we have added an appendix that expands on some of this material.

The topics that we cover could be incorporated in lectures on differential equations, stochastic simulation, mathematical modeling, computational biology, or scientific computing, and could also be the basis of a self-study project.

This article is organized as follows. Section 2 gives a general, equation-free overview of the issues involved. In section 3 we set up some mathematical details and show how the chemical master equation arises. The stochastic simulation algorithm, a computational tool for sampling from the chemical master equation, is described in section 4. In section 5 we introduce tau-leaping as a way to speed up simulations, and in section 6 we show how this modification leads naturally to the chemical Langevin equation. The classic reaction rate equation is described in section 7 and shown to be essentially equivalent to the chemical Langevin equation when fluctuations are ignored. Using the Michaelis–Menten system, in section 8 we give MATLAB codes and computational results for the three main modeling regimes.

Let us emphasize that this introductory article has been kept as tightly focused as possible and does not contain any original results. In section 9 we point the reader toward more detailed references and mention recent developments, especially in the field of computational cell biology. At this stage, however, it is appropriate to mention that this research area owes a great debt to the pioneering work of Gillespie [15, 16] and that this article was heavily influenced by the expository treatments in [19] and [34].

2. Introduction. In this section we summarize key concepts without writing down any equations. Our intention is to focus the reader on the big picture. Subsequent sections then flesh out the details.

We are concerned with a process that involves N different types of molecules, or chemical species. These molecules may take part in one or more of M types of chemical reactions; for example, we may know that "a molecule of species A and a molecule of species B can combine to create a molecule of species C." In principle, we could start with a position and a velocity for each molecule and let the system evolve under appropriate laws of physics, keeping track of collisions between molecules and the resulting interactions. However, this molecular dynamics approach is typically too expensive, computationally, when the overall number of molecules is large or the dynamics over a long time interval are of interest [25, 35]. Instead, our approach is to ignore spatial information and simply keep track of the number of molecules of each type. This simplification is valid if we have a well-stirred system, so that molecules of each type are spread uniformly throughout the spatial domain. We also assume that the system is in thermal equilibrium and that the volume of the spatial domain is constant.

Suppose that initially, at time t = 0, we know how many molecules of each species are present and our aim is to describe how these numbers evolve as time increases. We therefore think of a *state vector*,

$$\mathbf{X}(t) = \left[egin{array}{c} X_1(t) \ X_2(t) \ dots \ X_N(t) \end{array}
ight],$$

where $X_i(t)$ is a nonnegative integer that records how many molecules of species i are present at time t.

The state vector $\mathbf{X}(t)$ can change whenever one of the M types of reaction takes place. In this setup, because we do not have spatial information, we think in terms of the probability of a reaction taking place, based on the current state of the system. This is analogous to modeling a coin toss—for practical purposes, rather than attempting to follow the dynamics of the coin it is usually acceptable to treat the outcome as a random variable. It is therefore natural to talk about the probability of the system being in a particular state at time t and to describe the evolution of these probabilities. This leads to the *chemical master equation* (CME), a set of ordinary differential equations (ODEs), one ODE for each possible state of the system. At time t the tth equation gives the probability of the system being in the tth state. The important point here is that the dimension of the ODE is not given by the number of species, t0, but by the number of possible states of the system. The latter quantity depends upon the total number of molecules present and the precise form of the chemical reactions, and is usually very large. For example, suppose there are t0 species t1, t2, t3, t4, t5, t6, t7, t8, t8, t9, t9, and t1, t8, t9, t9, and t1, t9, and t1, t1, t1, t1, t2, t3, t4, t4, t5, t4, t5, t5, t5, t6, t8, t9, t9, and t9, and t9, and t9, and t9, and t9, and t1, and t1, and t1, and t2, and t1, and t2, and t4, and t4, and t4, and t5, and t4, and t4

- a molecule of A and a molecule of B can combine to create a molecule of C plus a molecule of D, which we may write as $A + B \rightarrow C + D$;
- the reverse reaction, which we may write as $C + D \rightarrow A + B$.

If we start with K molecules of type A and K molecules of type B, with no molecules of C or D, so that

$$\mathbf{X}(0) = \begin{bmatrix} K \\ K \\ 0 \\ 0 \end{bmatrix},$$

then the state vector $\mathbf{X}(t)$ takes the possible values values

$$\begin{bmatrix} K \\ K \\ 0 \\ 0 \end{bmatrix}, \begin{bmatrix} K-1 \\ K-1 \\ 1 \\ 1 \end{bmatrix}, \begin{bmatrix} K-2 \\ K-2 \\ 2 \\ 2 \end{bmatrix}, \dots, \begin{bmatrix} 0 \\ 0 \\ K \\ K \end{bmatrix},$$

so there are K+1 different states.

Generally, the CME has such extremely high dimension that it cannot be handled analytically or computationally.

The stochastic simulation algorithm (SSA), also called Gillespie's algorithm, gives one approach to computing indirectly with the CME. Here, rather than solving the full set of ODEs to get a probability distribution over all possible states for each time t, we compute samples from these distributions, that is, compute realizations of the state vector $\{t, \mathbf{X}(t)\}$ in such a way that the chance of a particular realization being computed reflects the corresponding probability given by the CME.

Although straightforward to implement, the SSA can be impractically slow when reactions occur frequently. We can try to speed up the SSA by "lumping together" reactions and only updating the state vector after many reactions have fired. This tauleaping approximation introduces errors that will be small as long as the state vector updates are relatively small. Pushing the approximation further leads to the chemical Langevin equation (CLE). Here, we have a set of N stochastic differential equations (SDEs), with one component for each chemical species. The state vector, which we write as $\mathbf{Y}(t)$, is now a continuous time, real-valued stochastic process—at each time

 $t, Y_i(t)$ is a real-valued random variable representing the number of molecules of the ith species. We emphasize that in moving from the CME to the CLE we have

- reduced the dimension of the system from the number of possible states to the number of chemical species;
- relaxed from integers to real values in describing the numbers of molecules for each species;
- changed from a probability distribution over the large but discrete set of states to a continuous probability distribution for each of the N chemical species.

Simplifying from the CME to the CLE is attractive from a computational point of view. It is relatively cheap to simulate the N-dimensional SDE; that is, to compute approximate trajectories $\{t, \mathbf{Y}(t)\}$ whose chance of arising agree with the CLE.

As a further simplification, we can ignore fluctuations in the CLE and regard the deterministic part as our model. This produces the reaction rate equations (RREs). This is a set of N ODEs involving a state vector that we write as $\mathbf{y}(t)$. Here, $y_i(t)$ is a real number representing the concentration of the ith species at time t. In comparison with the CME and CLE, simulating with the RRE is an extremely simple task that can be handled by any stiff ODE solving software.

In the following box we summarize the high-level differences between the CME, CLE, and RRE philosophies.

Chemical Master Equation. A set of linear, autonomous ODEs. One ODE for each possible state of the system. Solution of the kth equation at time t is a real number giving the probability of system being in that particular state at time t.

Chemical Langevin Equation. A set of nonlinear, autonomous SDEs. One SDE for each chemical species. Solution of the jth equation at time t is a real-valued random variable representing the amount of species j at time t.

Reaction Rate Equations. A set of nonlinear, autonomous ODEs. One ODE for each chemical species. Solution of the jth equation at time t is a real number representing the concentration of species j at time t.

3. Chemical Master Equation. We begin this section with a motivating example of a chemical system.

The names *Michaelis-Menten* are associated with a system involving four species:

- a substrate, S_1 ,
- an enzyme, S_2 ,
- a complex, S_3 , and
- a product, S_4 .

The reactions may be written

$$(1) S_1 + S_2 \stackrel{c_1}{\rightarrow} S_3,$$

$$(2) S_3 \stackrel{c_2}{\to} S_1 + S_2,$$

$$(3) S_3 \stackrel{c_3}{\to} S_4 + S_2.$$

The role of the *rate constants*, c_1 , c_2 , c_3 , will be explained later in this section. Overall, the enzyme converts substrate into product. It does this by binding with the substrate to form the enzyme-substrate complex (reaction (1)). A molecule of this complex may simply dissociate back into enzyme and product (reaction (2)). Or it

may dissociate into the product (an altered version of the substrate) and the enzyme (reaction (3)). This model rules out the possibility of reaction (3) being reversed—product and enzyme cannot recombine to form the complex.

Although simple, the Michaelis-Menten system deals with an extremely important mechanism and hence has been very widely studied. Crampin and Schnell [10] argue that "almost everything that happens in life boils down to enzymatic catalysis and biochemical kinetics."

We explained in section 2 that in deriving the CME we will not consider the position or velocity of individual molecules, and hence we will be content to describe the system in terms of the state vector $\mathbf{X}(t)$. In the system (1)–(3) we see that, once created, a molecule of the product S_4 is never involved in any further reactions. If we were not interested in the amount of product, then we could ignore S_4 and use a state vector that recorded only the amounts of S_1 , S_2 , and S_3 (since any change of state only depends on these three species). Also, we could recover the state of S_4 from the states of S_1 and S_3 by noting that $S_1 + S_3 + S_4 = \text{constant}$. However, in this illustration we will work with the full state vector $\mathbf{X}(t) \in \mathbb{R}^4$.

If reaction (1) takes place, then $X_1(t)$ and $X_2(t)$ decrease by one and $X_3(t)$ increases by one. So $\mathbf{X}(t)$ becomes $\mathbf{X}(t) + \boldsymbol{\nu}_1$, where

$$u_1 = \begin{bmatrix} -1 \\ -1 \\ 1 \\ 0 \end{bmatrix}.$$

Similarly, for reactions (2) and (3) we introduce

$$\boldsymbol{\nu}_2 = \begin{bmatrix} 1\\1\\-1\\0 \end{bmatrix} \quad \text{and} \quad \boldsymbol{\nu}_3 = \begin{bmatrix} 0\\1\\-1\\1 \end{bmatrix},$$

respectively.

Now a type (1) reaction can arise only when an S_1 molecule meets an S_2 molecule. Intuitively, if there are very few S_1 or S_2 molecules present at some time, then a reaction of this type is less likely to take place than if there were many S_1 and S_2 molecules present. Using this type of argument, we may talk about the probability of this reaction taking place, and we will assume this probability to be proportional to the product of the numbers of S_1 and S_2 molecules present. More precisely, we assume that the probability of this reaction taking place in the infinitesimal time interval [t, t + dt) is given by $c_1X_1(t)X_2(t)dt$. Here the product $X_1(t)X_2(t)$ relates to the likelihood of two appropriate molecules coming into contact, and the constant c_1 is a scale factor that, among other things, allows for the fact that not every such collision will result in a reaction.

For the second type of reaction, (2), only S_3 has an active role. Hence, we take the corresponding probability to be $c_2X_3(t)dt$ —proportional to the amount of S_3 present. Similarly, we use the probability $c_3X_3(t)dt$ for the third type of reaction, (3).

This setup generalizes to any collection of unimolecular (one molecule on the left-hand side) or bimolecular (two molecules on the left-hand side) reactions. Generally, we have chemical species S_1, S_2, \ldots, S_N that take part in M different types of chemical reaction, or reaction channels. For $1 \leq j \leq M$, the jth type of reaction has an associated stoichiometric, or state-change vector, $\boldsymbol{\nu}_j \in \mathbb{R}^N$, whose ith component is

the change in the number of S_i molecules caused by the jth reaction. So one reaction of type j has the effect of changing the state vector from $\mathbf{X}(t)$ to $\mathbf{X}(t) + \boldsymbol{\nu}_i$.

Also associated with the jth reaction is the propensity function, $a_j(\mathbf{X}(t))$, which has the property that the probability of this reaction taking place in the infinitesimal time interval [t, t+dt) is given by $a_j(\mathbf{X}(t))dt$. The propensity functions are constructed as follows.

Second Order. $S_m + S_n \stackrel{c_j}{\to}$ something, with $m \neq n$, has $a_j(\mathbf{X}(t)) = c_j X_m(t) X_n(t)$.

Dimerization. $S_m + S_m \stackrel{c_j}{\to} \text{something has } a_j(\mathbf{X}(t)) = c_{j\frac{1}{2}}X_m(t)(X_m(t) - 1).$

First Order. $S_m \stackrel{c_j}{\to}$ something has $a_j(\mathbf{X}(t)) = c_j X_m(t)$.

The first and third of these were illustrated above in the Michaelis-Menten example. The second deals with the case where two molecules from the same chemical species interact. The factor $\frac{1}{2}X_m(t)(X_m(t)-1)$ can be understood from the combinatoric fact that it represents the number of ways of choosing an (unordered) pair of objects from a total of $X_m(t)$.

The forms of the propensity functions should make intuitive sense. In fact, they can be justified rigorously from first principles; see the classic references cited in section 9.1 for details. (This contrasts with the case of the RRE in section 7, where the modeling arguments are much more ad hoc.)

(4)
$$\mathbb{P}(A) = \sum_{j=0}^{M+1} \mathbb{P}(A|H_j) \mathbb{P}(H_j).$$

Here, $\mathbb{P}(A|H_j)$ means the probability that A happens, given that H_j happens. In our case, A is the event that the system is in state \mathbf{x} at time t+dt. We can let H_0 be the event that the system is in state \mathbf{x} at time t, let H_j for $1 \leq j \leq M$ be the event that the system is in state $\mathbf{x} - \boldsymbol{\nu}_j$ at time t, and let H_{M+1} be the event that the system is in any other state at time t. Now, for $1 \leq j \leq M$, $\mathbb{P}(A|H_j)$ is simply the probability of the jth reaction firing over [t, t+dt). From the definition of the propensity functions this means

(5)
$$\mathbb{P}(A|H_i) = a_i(\mathbf{x} - \boldsymbol{\nu}_i)dt, \qquad 1 \le j \le M.$$

Similarly, $\mathbb{P}(A|H_0)$ is the probability of no reaction firing over [t, t + dt). This must equal 1 minus the probability of any reaction firing, so

(6)
$$\mathbb{P}(A|H_0) = 1 - \sum_{j=1}^{M} a_j(\mathbf{x})dt.$$

Finally,

$$\mathbb{P}\left(A|H_{M+1}\right) = 0,$$

because H_{M+1} contains all the states that are more than one reaction away from \mathbf{x} . Using (5), (6), and (7) in (4), along with the definition of $P(\mathbf{x}, t)$, we find that

$$P(\mathbf{x}, t + dt) = \left(1 - \sum_{j=1}^{M} a_j(\mathbf{x})dt\right) P(\mathbf{x}, t) + \sum_{j=1}^{M} a_j(\mathbf{x} - \boldsymbol{\nu}_j)dt P(\mathbf{x} - \boldsymbol{\nu}_j, t).$$

This equation can be rearranged to

$$\frac{P(\mathbf{x}, t + dt) - P(\mathbf{x}, t)}{dt} = \sum_{j=1}^{M} (a_j(\mathbf{x} - \boldsymbol{\nu}_j) P(\mathbf{x} - \boldsymbol{\nu}_j, t) - a_j(\mathbf{x}) P(\mathbf{x}, t)).$$

Letting $dt \to 0$ we see that the left-hand side of this equation becomes a time derivative, leading to the CME

(8)
$$\frac{dP(\mathbf{x},t)}{dt} = \sum_{j=1}^{M} (a_j(\mathbf{x} - \boldsymbol{\nu}_j)P(\mathbf{x} - \boldsymbol{\nu}_j, t) - a_j(\mathbf{x})P(\mathbf{x}, t)).$$

We emphasize here that the state vector \mathbf{x} ranges over a (large) discrete set of values, and the CME (8) is a linear ODE system with one ODE for each possible state.

4. Stochastic Simulation Algorithm. Typically, the CME is too high-dimensional to deal with computationally. The SSA gets around this issue by computing single realizations of the state vector rather than an entire probability distribution.

To derive the SSA we introduce the quantity $P_0(\tau|\mathbf{x},t)$, where

given $\mathbf{X}(t) = \mathbf{x}$, $P_0(\tau | \mathbf{x}, t)$ is the probability that no reaction takes place in the time interval $[t, t + \tau)$.

Now we consider the time interval $[t, t + \tau + d\tau)$. We assume that what happens over $[t, t + \tau)$ is independent of what happens over $[t + \tau, t + \tau + d\tau)$, so that "and" translates into "product." In words, we have

Prob. no reaction over $[t,t+\tau+d\tau)=$ Prob. no reaction over $[t,t+\tau)$ and no reaction over $[t+\tau,t+\tau+d\tau)$ $= \text{Prob. no reaction over } [t,t+\tau) \\ \times \text{Prob. no reaction over } [t+\tau,t+\tau+d\tau) \\ = \text{Prob. no reaction over } [t,t+\tau) \\ \times (1-\text{sum of prob. each reaction over} \\ [t+\tau,t+\tau+d\tau)) \,.$

Using the definition of the propensity function, this may be written

$$P_0(\tau + \delta \tau | \mathbf{x}, t) = P_0(\tau | \mathbf{x}, t) \left(1 - \sum_{k=1}^{M} a_k(\mathbf{x}) d\tau \right),$$

that is.

$$\frac{P_0(\tau + \delta \tau | \mathbf{x}, t) - P_0(\tau | \mathbf{x}, t)}{d\tau} = -a_{\text{sum}}(\mathbf{x}) P_0(\tau | \mathbf{x}, t), \quad \text{where } a_{\text{sum}}(\mathbf{x}) := \sum_{k=1}^{M} a_k(\mathbf{x}).$$

Passing to the limit as $d\tau \to 0$ leads to a linear scalar ODE, which, by definition, has initial condition $P_0(0|\mathbf{x},t) = 1$. Solving the ODE gives

(9)
$$P_0(\tau|\mathbf{x},t) = e^{-a_{\text{sum}}(\mathbf{x})\tau}$$

Now, the key quantity for the SSA is $p(\tau, j|\mathbf{x}, t)$, which is defined by

given $\mathbf{X}(t) = \mathbf{x}$, $p(\tau, j|\mathbf{x}, t)d\tau$ is the probability that the next reaction (a) will be the jth reaction and (b) will occur in the time interval $[t + \tau, t + \tau + d\tau)$.

In words, with "and" becoming a product again, we have

Prob. (a) and (b) = Prob. no reaction took place over
$$[t, t + \tau)$$

 \times Prob. j th reaction took place over $[t + \tau, t + \tau + d\tau)$.

(Here, we assume that $d\tau$ is so small that at most one reaction can take place over that length of time.) Using the definitions of P_0 and a_j , this translates to

$$p(\tau, j|\mathbf{x}, t)d\tau = P_0(\tau|\mathbf{x}, t)a_j(\mathbf{x})d\tau,$$

so, from (9),

$$p(\tau, j|\mathbf{x}, t) = a_j(\mathbf{x})e^{-a_{\text{sum}}(\mathbf{x})\tau}$$
.

This is conveniently rewritten as

(10)
$$p(\tau, j | \mathbf{x}, t) = \frac{a_j(\mathbf{x})}{a_{\text{sum}}(\mathbf{x})} a_{\text{sum}}(\mathbf{x}) e^{-a_{\text{sum}}(\mathbf{x})\tau}.$$

Formally, $p(\tau, j|\mathbf{x}, t)$ is the joint density function for the two random variables

- next reaction index and
- time until next reaction,

and (10) shows that it may be written as the product of two individual density functions.

Next Reaction Index $a_j(\mathbf{x})/a_{\text{sum}}(\mathbf{x})$ corresponds to a discrete random variable: pick one of the reactions with the rule that the chance of picking the jth reaction is proportional to $a_j(\mathbf{x})$.

Time until Next Reaction $a_{\text{sum}}(\mathbf{x})e^{-a_{\text{sum}}(\mathbf{x})\tau}$ is the density function for a continuous random variable with an *exponential distribution*. These exponential random variables arise universally in descriptions of the time elapsing between unpredictable events.

From a computational perspective this is a very important observation. It allows us to simulate independently a reaction index and a reaction time. Each can be computed via a uniform (0,1) sample. The details are spelled out in the appendix. The resulting algorithm can be summarized very simply in the following pseudocode, where an initial state $\mathbf{X}(0)$ is given.

- 1. Evaluate $\{a_k(\mathbf{X}(t))\}_{k=1}^M$ and $a_{\text{sum}}(\mathbf{X}(t)) := \sum_{k=1}^M a_k(\mathbf{X}(t))$. 2. Draw two independent uniform (0,1) random numbers, ξ_1 and ξ_2 .
- 3. Set j to be the smallest integer satisfying $\sum_{k=1}^{j} a_k(\mathbf{X}(t)) > \xi_1 a_{\text{sum}}(\mathbf{X}(t))$.
- 4. Set $\tau = \ln(1/\xi_2)/a_{\text{sum}}(\mathbf{X}(t))$.
- 5. Set $\mathbf{X}(t+\tau) = \mathbf{X}(t) + \boldsymbol{\nu}_i$ and update t to $t+\tau$.
- 6. Return to step 1.

In practice, of course, step 6 would also include a termination condition; for example, stop when t has passed a specified value, when some species exceeds a specified upper or lower bound, or when a specified number of iterations have been taken.

5. Tau-Leaping. The SSA is exact, in the sense that the statistics from the CME are reproduced precisely. However, this exactness comes at a high computational price. At each iteration, a reaction time and reaction index must be drawn, and then the state vector and propensity functions must be updated. If there are many molecules in the system and/or some fast reactions, so that $a_{\text{sum}}(\mathbf{X}(t))$ is large and hence the time τ to the next reaction is typically small, then this can result in a huge amount of random number generation and bookkeeping. It is therefore attractive to consider a fixed time interval length, τ , and to fire simultaneously all reactions that would have taken place. More precisely, given $\mathbf{X}(t)$, we could freeze the propensity functions $a_i(\mathbf{X}(t))$ and, using these values, fire an appropriate number of reactions of each type. This gives the tau-leaping method

(11)
$$\mathbf{X}(t+\tau) = \mathbf{X}(t) + \sum_{j=1}^{M} \boldsymbol{\nu}_{j} \mathcal{P}_{j}(a_{j}(\mathbf{X}(t)), \tau),$$

where the random variables $\{\mathcal{P}_j(a_j(\mathbf{X}(t)), \tau)\}_{j=1}^M$ must now be determined.

In order for this approximation to the SSA to be valid, we require that τ is sufficiently small that relatively few reactions take place, in the sense that the propensity functions $a_i(\mathbf{X}(t))$ would not have changed very much if we had taken the effort to update after each reaction.

Now if $a_i(\mathbf{X}(t))$ were to stay exactly constant over $[t, t+\tau)$, then the number of type j reactions to fire would be given by a simple counting process: we know that the probability of the jth reaction firing over a small time interval of length $d\tau$ is given by $a_i(\mathbf{X}(t))d\tau$, and we need to count how many of these events arise over $[t, t+\tau)$. It follows that the number of reactions, $\mathcal{P}_i(a_i(\mathbf{X}(t)), \tau)$, will have what is known as a Poisson distribution with parameter $a_i(\mathbf{X}(t))\tau$). (Generally a Poisson random variable P with parameter $\lambda > 0$ takes possible values $\{0, 1, 2, 3, \ldots\}$ such that $\mathbb{P}(P=i) = e^{-\lambda} \frac{\lambda^i}{i!}$.)

Overall, a path from the tau-leaping method with leap time τ can be computed as follows.

- 1. Draw samples $\{p_j\}_{j=1}^M$ from the distributions of independent Poisson random variables $\{\mathcal{P}_{j}(a_{j}(\mathbf{X}(t)), \tau)\}_{j=1}^{M}$. 2. Set $\mathbf{X}(t+\tau) = \mathbf{X}(t) + \sum_{j=1}^{M} \boldsymbol{\nu}_{j} p_{j}$ and update t to $t+\tau$.
- 3. Return to step 1.

In practice, the leap time, τ , can be chosen adaptively, based on the current state vector and propensity function values.

6. Chemical Langevin Equation. In addition to being a viable computational approach, tau-leaping can also be viewed as a link that connects the CME to a coarsergrained model. The Poisson random variable $\mathcal{P}_j(a_j(\mathbf{X}(t)), \tau)$ has mean $a_j(\mathbf{X}(t))\tau$, so

this is the expected number of times for the jth reaction to fire over $[t, t + \tau)$. The variance of $\mathcal{P}_i(a_i(\mathbf{X}(t)), \tau)$ is also $a_i(\mathbf{X}(t))\tau$. Now suppose the leap time τ is chosen so that $a_j(\mathbf{X}(t))\tau$ is large for all $1 \leq j \leq M$. A standard result from probability theory says that a Poisson random variable with large mean is well approximated by a normal random variable with the same mean and variance. Hence, in the tauleaping method it is reasonable to change from Poisson to normal if every reaction is expected to fire many times over $[t, t + \tau)$. (Recall that tau-leaping was motivated under a different assumption—that each $a_i(\mathbf{X}(t))$ will have a relatively small change over $[t, t+\tau)$. This is not incompatible with the large $a_i(\mathbf{X}(t))\tau$ assumption, and we are now hoping that both are valid.)

Replacing each $\mathcal{P}_{i}(a_{i}(\mathbf{X}(t)), \tau)$ in (11) with $a_{i}(\mathbf{X}(t))\tau + \sqrt{a_{i}(\mathbf{X}(t))\tau}Z_{i}$, where the Z_i are independent normal (0,1) random variables, we arrive at the recurrence

(12)
$$\mathbf{Y}(t+\tau) = \mathbf{Y}(t) + \tau \sum_{j=1}^{M} \boldsymbol{\nu}_{j} a_{j}(\mathbf{Y}(t)) + \sqrt{\tau} \sum_{j=1}^{M} \boldsymbol{\nu}_{j} \sqrt{a_{j}(\mathbf{Y}(t))} Z_{j}.$$

Note that we have switched from integer-valued Poisson random variables to realvalued normal random variables. To mark the fact that real numbers are now being used to describe the amount of each species present, we are using a different symbol, $\mathbf{Y}(t)$, for the state vector.

Although continuous in the state variables, the recurrence (12) runs over discrete time. It generates a sequence of random variables $\{\mathbf{Y}(0),\mathbf{Y}(\tau),\mathbf{Y}(2\tau),\ldots\}$ corresponding to the state vector at discrete times $\{0, \tau, 2\tau, \ldots\}$. Computationally, we could simulate a sample path of this process by taking steps of the following form.

- 1. Draw independent samples $\{z_j\}_{j=1}^M$ from the normal (0,1) distribution. 2. Set $\mathbf{Y}(t+\tau) = \mathbf{Y}(t) + \tau \sum_{j=1}^M \boldsymbol{\nu}_j a_j(\mathbf{Y}(t)) + \sqrt{\tau} \sum_{j=1}^M \boldsymbol{\nu}_j \sqrt{a_j(\mathbf{Y}(t))} z_j$ and update t to $t + \tau$.
- 3. Return to step 1.

Moreover, readers familiar with numerical methods for SDEs will recognize (12) as an Euler-Maruyama discretization of the continuous time problem

(13)
$$d\mathbf{Y}(t) = \sum_{j=1}^{M} \boldsymbol{\nu}_j a_j(\mathbf{Y}(t)) dt + \sum_{j=1}^{M} \boldsymbol{\nu}_j \sqrt{a_j(\mathbf{Y}(t))} dW_j(t),$$

where the $W_i(t)$ are independent scalar Brownian motions. We refer to [21] for an introduction to numerical SDEs. Readers not familiar with SDEs could simply accept that in the limit $\tau \to 0$ the discrete time recurrence (12) converges to a continuous time process $\mathbf{Y}(t)$, and (13) is a way of writing the equation satisfied by this limiting process. Further, the standard way to solve (13) numerically is to use the recurrence (12) with a sufficiently small τ .

The system (13) is called the CLE. For every $t \geq 0$, its solution is a random variable with N components, describing the state of each species.

It is worthwhile to recap the assumptions that were used to take us from the SSA, via tau-leaping, to the CLE.

- 1. Each propensity function $a_i(\mathbf{X}(t))$ will undergo a relatively small change over each $[t, t+\tau)$.
- 2. Each of the products $a_i(\mathbf{X}(t))\tau$ will be large.
- The leap time τ will be small enough for the numerical method (12) to give a good approximation to the SDE (13).

Assumptions 1 and 3 ask for τ to be "small enough," whereas assumption 2 asks for τ to be "large enough." Noting that the propensity functions depend linearly or quadratically on the state vector components, we see that to meet these three requirements simultaneously, we must have a large number of molecules present.

7. Reaction Rate Equation. If we simply ignore the stochastic part of the CLE, and mark this by using the lowercase symbol $\mathbf{y}(t)$, we arrive at the set of ODEs

(14)
$$\frac{d\mathbf{y}(t)}{dt} = \sum_{j=1}^{M} \boldsymbol{\nu}_j a_j(\mathbf{y}(t)).$$

We will show in this section that these ODEs essentially correspond to the "textbook" model for chemical kinetics.

The classical approach to chemical kinetics deals with a state vector $\mathbf{y}(t) \in \mathbb{R}^M$, with $y_i(t)$ a nonnegative real number representing the concentration of species S_i at time t. Concentrations are usually measured in M (moles per liter). Avagadro's constant, $n_{\rm A} \approx 6.023 \times 10^{23}$, gives the number of molecules in a mole. So a concentration $y_i(t)$ M of species S_i in a fixed volume of vol liters corresponds to $y_i(t)n_{\rm A}$ vol molecules of that species.

In this setting the concentrations are assumed to vary continuously in time, according to the RRE. An empirical rule of thumb, called the *law of mass action*, is used to determine the RRE. Essentially, this law says that each reaction in the system affects the rate of change of the species involved. More precisely, the effect on the instantaneous rate of change is proportional to the product of the concentrations of the reacting species.

For the Michaelis-Menten system (1)–(3), letting the reaction constants be denoted k_1 , k_2 , and k_3 , the RRE reads

$$\frac{dy_1(t)}{dt} = -k_1 y_1(t) y_2(t) + k_2 y_3(t),
\frac{dy_2(t)}{dt} = -k_1 y_1(t) y_2(t) + (k_2 + k_3) y_3(t),
\frac{dy_3(t)}{dt} = k_1 y_1(t) y_2(t) - (k_2 + k_3) y_3(t),
\frac{dy_4(t)}{dt} = k_3 y_3(t).$$

For example, to obtain the second equation we note that species S_2 is involved in all three reactions. Reaction (1) decreases the amount of S_2 at a rate proportional to the product of the two reactants involved, giving the term $-k_1y_1(t)y_2(t)$. Reaction (2) increases the amount of S_2 at a rate proportional to the single reactant, giving the term $k_2y_3(t)$. Similarly, reaction (3) gives the term $k_3y_3(t)$.

Generally, in terms of the stoichiometric vectors $\{\nu_j\}$, the RRE can be constructed as follows.

Second Order. $S_m + S_n \stackrel{k_j}{\to}$ something, with $m \neq n$, contributes $\nu_j k_j y_m(t) y_n(t)$ to the RRE system.

Dimerization. $S_m + S_m \stackrel{k_j}{\to}$ something contributes $\nu_j k_j y_m(t)^2$ to the RRE system.

First order. $S_m \stackrel{k_j}{\to}$ something contributes $\nu_j k_j y_m(t)$ to the RRE system.

We may now convince ourselves that this RRE description looks very much like the CLE with the noise terms switched off (14). To do this, we must compare the appropriate terms for each of our reaction types, remembering how to convert between concentrations and molecule counts.

Second Order. $S_m + S_n \to \text{something, with } m \neq n$. Here the RRE law has a concentration-based rate of change of $k_j y_m(t) y_n(t) M s^{-1}$. With $X_m(t) = y_m(t) n_A \text{vol}$ and $X_n(t) = y_n(t) n_A \text{vol}$ denoting the number of molecules of S_m and S_n , this rate is equivalent to $k_j X_m(t) X_n(t) / (n_A \text{vol})$ molecules per second. Equating this with the propensity function value, $c_j X_m(t) X_n(t)$, gives the relation

$$c_j = \frac{k_j}{n_{\text{A}} \text{vol}}.$$

Dimerization. $S_m + S_m \to \text{something.}$ Now the concentration-based rate $k_j y_m(t)^2$ corresponds to a molecular rate of $2 \times k_j X_m(t)^2/(n_A \text{vol})$. Equating this with the propensity function value, $2 \times c_j X_m(t) \left(X_m(t) - 1\right)/2$, we arrive at the relation

(16)
$$c_j \approx \frac{2k_j}{n_{\rm A} {\rm vol}}.$$

Here, " \approx " appears because $X_m(t)(X_m(t)-1)$ does not equal $X_m(t)^2$, but approximates it well when $X_m(t)$ is large.

First Order. $S_m \to \text{something.}$ In this case the deterministic rate $k_j y_m(t)$ gives a molecular rate of $k_j X_m(t)$, exactly matching the rate from the propensity function, so

$$(17) c_i = k_i.$$

In summary, the classical RRE model can be regarded as arising from the CLE (13) when the stochastic terms are removed, the reaction constants are converted according to (15)–(17), and, in the case of dimerization-type reactions, the "large molecule number" approximation $X_m(t)(X_m(t)-1) \approx X_m(t)^2$ is used.

It is, of course, no coincidence that the CME and CLE are related. The idea of modeling in terms of concentrations and instantaneous rates of change presupposes that large numbers of molecules are present. Formally, we can think of a thermodynamic limit in which the system volume, vol, and the species populations, $X_i(t)$, tend to infinity, but where the species concentrations $X_i(t)$ /vol remain constant. In this limit, the deterministic coefficients in the CME grow like the system size, but the stochastic coefficients grow like the square root of the system size, and hence the ODE part dominates. So, in this well-defined sense, the RRE is a logical consequence of the CME model under appropriate simplifying assumptions.

Since the propensity function approach of section 3 can be justified from first principles, these arguments put the "mass action" framework on a firmer footing, but also emphasize that the RRE can be valid only when there are large numbers of molecules of each species.

An important point is that the RRE solution, in general, does not correspond to the "average" solution from the CLE or CME. So, for example, it cannot be argued that solving the RRE is equivalent to computing many solution paths of the CLE and then forming an ensemble average. The underlying reason for this mismatch is that $\mathbb{E}[X^2] \neq (\mathbb{E}[X])^2$ for a general random variable X, and $\mathbb{E}[XY] \neq \mathbb{E}[X]\mathbb{E}[Y]$ for general nonindependent random variables X and Y. Hence the quadratic terms arising

from second order or dimerization reactions do not succumb easily to the expectation operator. So the RRE is not computing averages, it is computing the thermodynamic limit.

8. Computational Experiment. Our purpose in this section is to give numerical simulations of the Michaelis–Menten system (1)–(3) using the SSA, CLE, and RRE frameworks.

We will use initial data and rate constants from [40, section 7.3]. Here, the concentration-based data is

$$\begin{bmatrix} y_1(0) \\ y_2(0) \\ y_3(0) \\ y_4(0) \end{bmatrix} = \begin{bmatrix} 5 \times 10^{-7} M \\ 2 \times 10^{-7} M \\ 0M \\ 0M \end{bmatrix}, \qquad k_1 = 10^6, \, k_2 = 10^{-4}, \, k_3 = 10^{-1},$$

within a volume of $vol = 10^{-15}$ liters. This corresponds to molecular data of

$$\begin{bmatrix} X_1(0) \\ X_2(0) \\ X_3(0) \\ X_4(0) \end{bmatrix} = \begin{bmatrix} \lfloor 5 \times 10^{-7} n_{\text{A}} \text{vol} \rfloor \\ \lfloor 2 \times 10^{-7} n_{\text{A}} \text{vol} \rfloor \\ 0 \\ 0 \end{bmatrix}, \qquad c_1 = \frac{10^6}{n_{\text{A}} \text{vol}}, c_2 = 10^{-4}, c_3 = 10^{-1},$$

where $\lfloor \cdot \rfloor$ denotes rounding to the nearest integer. We will simulate reactions until the time exceeds t = 50.

Since $X_1(0) = 312$ and $X_2(0) = 125$, we are in the regime of a reasonably small number of molecules, with roughly 2.5 times as many substrate molecules as enzyme molecules, initially, and no complex or product.

The code ssa_mm in Listing 1 implements the SSA for this system. This is a straightforward translation into MATLAB [22] of the pseudocode summary in section 4, making use of the built-in uniform random number generator, rand. Perhaps the only nontransparent line of code is

Here, $\operatorname{cumsum}(a/\operatorname{asum})$ is a vector whose kth component is the cumulative sum of the first k components of a/asum ; that is,

$$\left[\frac{a(1)}{\mathrm{asum}}, \quad \frac{a(1)+a(2)}{\mathrm{asum}}, \quad \frac{a(1)+a(2)+a(3)}{\mathrm{asum}}\right].$$

By construction, the final component equals 1. Then find(rand<cumsum(a/asum)) is a vector giving the indices for those components of cumsum(a/asum) that exceed the random number. So, min(find(rand<cumsum(a/asum))) records the smallest such index. In the appendix we explain why this is an appropriate way to choose a reaction index.

Figure 1 shows the evolution of the number of molecules of substrate, $X_1(t)$, and product, $X_4(t)$. To emphasize that these are integer-valued quantities changing at discrete points in time, in Figure 2 we zoom in on part of the plot. The circles and asterisks denote substrate and product counts, respectively, before and after each reaction.

Listing 2 shows cle_mm.m, which implements the Euler-Maruyama method (12) on the CLE for the same system, with a stepsize $\tau = 0.2$. In this case, MATLAB's normal random number generator, randn, is used. We note that the state vector is not

```
%SSA_MM.M
% Simple implementation of the Stochastic Simulation Algorithm
  (or Gillespie's algorithm) on the Michaelis-Menten system.
% Parameters from Chapter 7 of
%
       Stochastic Modelling for Systems Biology,
       by Darren J. Wilkinson, Chapman & Hall/CRC, 2006.
% Downloadable from
     http://www.maths.strath.ac.uk/~aas96106/algfiles.html
% along with an extended version that produces graphical output.
rand('state',100)
%stoichiometric matrix
V = [-1 \ 1 \ 0; \ -1 \ 1 \ 1; \ 1 \ -1 \ -1; \ 0 \ 0 \ 1];
nA = 6.023e23;
                           % Avagadro's number
vol = 1e-15;
                           % volume of system
X = zeros(4,1);
X(1) = round(5e-7*nA*vol); % molecules of substrate
X(2) = \text{round}(2e-7*nA*vol); \% \text{ molecules of enzyme}
c(1) = 1e6/(nA*vol); c(2) = 1e-4; c(3) = 0.1;
t = 0;
tfinal = 50;
while t < tfinal
     a(1) = c(1)*X(1)*X(2);
     a(2) = c(2)*X(3);
     a(3) = c(3)*X(3);
     asum = sum(a);
     j = min(find(rand<cumsum(a/asum)));</pre>
     tau = log(1/rand)/asum;
     X = X + V(:,j);
     t = t + tau;
     % Record or plot system state here if required
end
```

Listing I Listing of ssa_mm.m.

guaranteed to remain nonnegative in this computation, and hence we apply abs before taking square roots. For comparison with Figure 1, we show in Figure 3 the evolution of substrate and product. The underlying CLE produces paths in continuous time that are, with probability 1, continuous but not differentiable. The Euler–Maruyama method gives a discrete time approximation to these paths. In Figure 4 we zoom in on part of Figure 3 to show some of the detail.

Finally, the function rre_mm.m in Listing 3 applies MATLAB's built-in stiff ODE solver ode15s to the RRE formulation. The format is based on rossler_ex1.m from [22, Listing 12.1], and a nested function is used to specify the ODE system. Figure 5

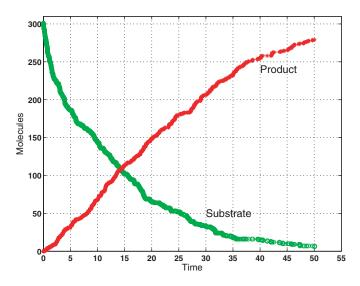


Fig. 1 Molecules of substrate and product from a run of the SSA on the Michaelis-Menten system.

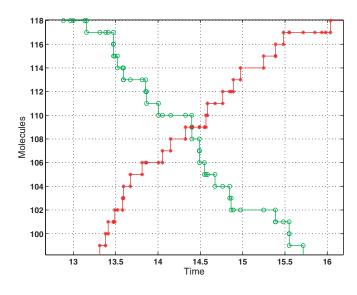


Fig. 2 A zoom in on the picture in Figure 1.

shows the substrate and product curves. In this case, the underlying RRE model produces continuous time, smooth solutions, and the symbols in the plot simply indicate where ode15s has chosen to discretize for the purpose of numerical approximation. We note that this model uses concentrations and has output in moles per liter. The absolute size of the solution is quite small, of the order 10^{-7} , which can cause difficulties for an ODE solver. We found that using the default error tolerances in ode15s produced qualitatively incorrect results, hence in rre_mm.m we specify a more strin-

```
%CLE_MM.M
% Simple implementation of Euler-Maruyama to simulate the
% Chemical Langevin Equation for the Michaelis-Menten system.
%
 Parameters from Chapter 7 of
%
      Stochastic Modelling for Systems Biology,
       by Darren J. Wilkinson, Chapman & Hall/CRC, 2006.
% Downloadable from
     http://www.maths.strath.ac.uk/~aas96106/algfiles.html
% along with an extended version that produces graphical output.
randn('state',100)
%stoichiometric matrix
V = [-1 \ 1 \ 0; \ -1 \ 1 \ 1; \ 1 \ -1 \ -1; \ 0 \ 0 \ 1];
nA = 6.023e23;
                          % Avagadro's number
vol = 1e-15;
                          % volume of system
Y = zeros(4,1);
Y(1) = round(5e-7*nA*vol); % molecules of substrate
Y(2) = round(2e-7*nA*vol); % molecules of enzyme
c(1) = 1e6/(nA*vol); c(2) = 1e-4; c(3) = 0.1;
tfinal = 50;
L = 250;
tau = tfinal/L;
                  % stepsize
for k = 1:L
     a(1) = c(1)*Y(1)*Y(2);
     a(2) = c(2)*Y(3);
     a(3) = c(3)*Y(3);
     d(1) = tau*a(1) + sqrt(abs(tau*a(1)))*randn;
     d(2) = tau*a(2) + sqrt(abs(tau*a(2)))*randn;
     d(3) = tau*a(3) + sqrt(abs(tau*a(3)))*randn;
     Y = Y + d(1)*V(:,1) + d(2)*V(:,2) + d(3)*V(:,3);
     % Record or plot system state here if required
end
```

Listing 2 Listing of cle_mm.m.

gent absolute tolerance via odeset. As an alternative, of course, we could convert to appropriate dimensionless quantities.

9. Discussion and Further Reading. For the computations in section 8, even with molecule counts as low as the hundreds, the RRE gave a reasonable match to the single paths that we drew from the CLE and SSA. In general, whether the RRE is an acceptable model depends not only on the initial data and system parameters, but also on the purpose for which the model is to be used. Biochemistry within the cell is an important example where, in many cases, the law of mass action is inappropriate.

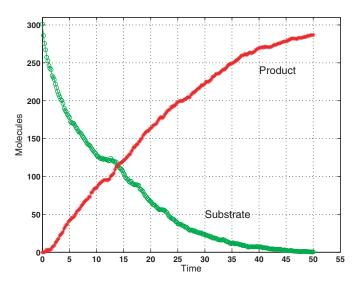


Fig. 3 Molecules of substrate and product from an Euler-Maruyama simulation of the CLE for the Michaelis-Menten system.

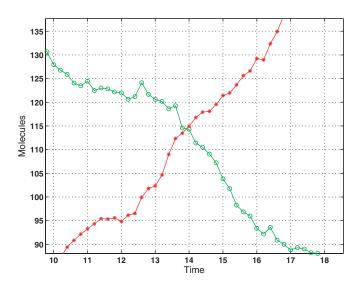


Fig. 4 A zoom in on the picture in Figure 3.

Many cellular processes involve extremely small population sizes, where it is unrealistic to think in terms of concentration, and often the system response depends critically on the precise quantitative values. A related issue is that in addition to discreteness, stochasticity is often a vital component. For example, a biological system may exhibit bistability, switching between two distinct states. Here, the switching is driven purely by the inherent noise in the system—a sufficiently large excursion can cause a path to move from one state to another. Rather than an "ensemble average," quantitative

```
function rre_mm
 ODE15s solution the Reaction Rate Equation for
 the Michaelis-Menten system.
% Parameters from Chapter 7 of
%
       Stochastic Modelling for Systems Biology,
       by Darren J. Wilkinson, Chapman & Hall/CRC, 2006.
% Downloadable from
     http://www.maths.strath.ac.uk/~aas96106/algfiles.html
% along with an extended version that produces graphical output.
tspan = [0 50]; yzero = [5e-7; 2e-7; 0; 0];
options = odeset('AbsTol',1e-8);
k1 = 1e6; k2 = 1e-4; k3 = 0.1;
[t,y] = ode15s(@mm_rre,tspan,yzero,options);
% Record or plot (t,y) at this stage
      %-----Nested function-----
      function yprime = mm_rre(t,y)
                  Michaelis-Menten Reaction Rate Equation
      vprime = zeros(4.1):
      yprime(1) = -k1*y(1)*y(2) + k2*y(3);
      yprime(2) = -k1*y(1)*y(2) + (k2+k3)*y(3);
      yprime(3) = k1*y(1)*y(2) - (k2+k3)*y(3);
      yprime(4) = k3*y(3);
end
```

Listing of rre_mm.m.

measures such as "average time between switches" and "relative time spent in each state" are more likely to be of interest. These properties can be computed naturally from large scale stochastic simulations.

We finish with some pointers to the literature.

9.1. Classics. The SSA was invented by Dan Gillespie. The classic early references [15, 16], which emphasize that the underlying propensity functions can be derived from first principle physical arguments, remain highly pertinent. Streamed video of a 2004 seminar titled *Stochastic Chemical Kinetics* given by Gillespie at the Mathematical Biosciences Institute, Ohio State University, can be downloaded from

http://mbi.osu.edu/2004/ws2abstracts.html.

There are many viewpoints on the CME and CLE. Good starting points are [13, 17, 39]. The original tau-leaping idea is also due to Gillespie [18].

9.2. Expository. For further expository reading we strongly recommend [19] and [34], both of which greatly influenced this article. The reference [28] provides a simple tutorial with MATLAB code. The recent text [40] gives a general exposition from the

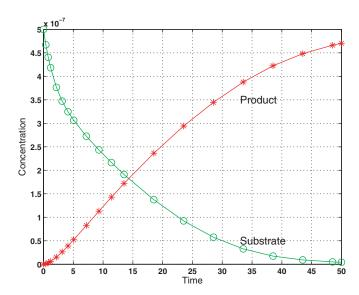


Fig. 5 Concentrations of substrate and product from MATLAB's ode15s solver applied to the RRE for the Michaelis-Menten system, using absolute error tolerance of AbsTol=1e-8.

viewpoint of systems biology and discusses many issues, including the task of inferring parameters from experimental data.

9.3. Biochemistry. Computational cell biology is perhaps the most high-profile area where the issues of discrete/stochastic versus continuous/deterministic arise. There is now a vast array of literature involving Gillespie-style simulations of cellular processes. An excellent route into this material is [40]. A very readable overview can also be found in [37], which includes some insightful computations comparing different modeling regimes. The article [38] has a systems biology perspective and includes MATLAB examples.

There are many issues to be addressed when stochastic simulation techniques are applied in a biological context. Important examples are that cell growth and cell division give rise to time-varying volumes [27], "reactions" may not be instantaneous [5], and spatial effects can be significant [36].

9.4. Algorithms and Software. Software that implements stochastic simulation algorithms is described in [1, 8, 24, 26, 33]. Also, the MATLAB SimBiology Toolbox has the SSA and tau-leaping algorithms.

There is currently a great deal of algorithmic activity, both in (a) designing new variants for increased efficiency or accuracy in certain circumstances [7, 14, 29], and (b) developing *multiscale* algorithms that work across different modeling regimes to gain the benefits of stochastic simulation without the full cost [6, 11, 12, 20, 32].

Chapter 8 of [40] gives an accessible overview of recent developments.

The Markov process corresponding to the CME may be written in terms of standard Poisson processes using a random time change representation. This provides a very convenient framework for proving limit theorems and performing multiscale analysis [3], and, very recently, has been used as the basis for improving the reliability of tau-leaping [2].

9.5. Related Fields. The CME is an example of a birth-and-death process, providing links to classical population dynamics [23, 31], with the residence-time algorithm [9] taking the same form as the SSA.

The SSA also fits into the frameworks of discrete event simulation and Petri nets. The text [40] is a good place to learn more. In the physics and materials science communities an analogue of the SSA was proposed by Young and Elcock [41] and is known as kinetic Monte Carlo (KMC). Bortz, Kalos, and Lebowitz [4] used the same ideas to simulate Ising spin systems, and hence some disciplines refer to the BKL method.

The type of noise arising in the CLE is called *intrinsic*, distinguishing it from *extrinsic* noise that may arise from external factors (temperature, pressure, etc.). Modeling extrinsic noise is a separate issue that gives rise to different stochastic terms that are typically derived in an ad hoc manner [30].

Appendix. Simulation and Probability Issues. This appendix fills in some of the details concerning stochastic simulation that were glossed over in the main text.

First, we very briefly explain how steps 2, 3, and 4 in the pseudocode description of the SSA in section 4 follow from the result (10). Our task is to compute an integer j between 1 and M for the reaction index and a positive real number τ for the time to the next reaction.

The reaction index is easy to handle. The chance of a reaction index being chosen must be proportional to its propensity function. Conceptually, we can imagine the unit interval being divided up into M subintervals, where the jth subinterval has length $a_j(\mathbf{x})/a_{\text{sum}}(\mathbf{x})$. Then if we choose a point in the unit interval uniformly at random, the chance of this point lying in the jth subinterval will be precisely $a_j(\mathbf{x})/a_{\text{sum}}(\mathbf{x})$. Step 3 in the pseudocode does exactly this: j is taken to be the index of the subinterval in which ξ_1 lands.

For the time to the next reaction, we need to know that, in general, an exponentially distributed random variable with parameter $\lambda > 0$ is characterized by the density function

$$\begin{cases} \lambda e^{-\lambda x} & \text{for } x \ge 0, \\ 0 & \text{otherwise.} \end{cases}$$

Hence, if X is exponentially distributed with parameter λ , then, for any 0 < a < b,

$$\mathbb{P}(a < X < b) = \int_a^b \lambda e^{-\lambda x} dx = e^{-\lambda a} - e^{-\lambda b}.$$

Now.

$$\mathbb{P}\left(a < X < b\right) = \mathbb{P}\left(-b < -X < -a\right) = \mathbb{P}\left(e^{-\lambda b} < e^{-\lambda X} < e^{-\lambda a}\right),$$

so we conclude that

$$\mathbb{P}\left(e^{-\lambda b} < e^{-\lambda X} < e^{-\lambda a}\right) = e^{-\lambda a} - e^{-\lambda b}.$$

This shows that the random variable $Z := e^{-\lambda X}$ has a uniform (0,1) distribution—the probability of Z lying in any subinterval of (0,1) is given by the length of that subinterval. Hence X may be written $\ln(1/Z)/\lambda$, where Z is uniform (0,1). With $\lambda = a_{\text{sum}}(\mathbf{X}(t))$, this gives step 4 of the pseudocode.

REFERENCES

- [1] D. Adalsteinsson, D. McMillen, and T. C. Elston, Biochemical network stochastic simulator (BioNetS): Software for stochastic modeling of biochemical networks, BMC Bioinform., 5:24 (2004); available online from http://www.pubmedcentral.nih.gov/articlerender.fcgi?artid=408466.
- [2] D. F. Anderson, Incorporating postleap checks with tau-leaping, J. Chem. Phys., 128 (2008), article 054103.
- [3] K. Ball, T. G. Kurtz, L. Popovic, and G. Rempala, Asymptotic analysis of multiscale approximations to reaction networks, Ann. Appl. Probab., 16 (2006), pp. 1925–1961.
- [4] A. B. BORTZ, M. H. KALOS, AND J. L. LEBOWITZ, A new algorithm for Monte Carlo simulation of Ising spin systems, J. Comput. Phys., 17 (1975), pp. 10–18.
- [5] D. Bratsun, D. Volfson, L. S. Tsimring, and J. Hasty, Delay-induced stochastic oscillations in gene regulation, Proc. Natl. Acad. Sci. USA, 102 (2005), pp. 14593–14598.
- [6] Y. CAO, D. T. GILLESPIE, AND L. PETZOLD, The slow-scale stochastic simulation algorithm, J. Chem. Phys., 122 (2005), article 014116.
- [7] Y. CAO, D. T. GILLESPIE, AND L. PETZOLD, Efficient stepsize selection for the Tau-leaping method, J. Chem. Phys., 124 (2006), article 044109.
- [8] COPASI DEVELOPMENT TEAM, COPASI Documentation, http://www.copasi.org/tikiindex.php (September 2007).
- [9] D. COX AND H. MILLER, The Theory of Stochastic Processes, Methuen, London, 1965.
- [10] E. J. CRAMPIN AND S. SCHNELL, New approaches to modelling and analysis of biochemical reactions, pathways and networks, Progr. Biophys. Molecular Biol., 86 (2004), pp. 1–4.
- [11] W. E, D. Liu, and E. Vanden-Eijnden, Nested stochastic simulation algorithm for chemical kinetic systems with disparate rates, J. Chem. Phys., 123 (2005), article 194107.
- [12] W. E, D. Liu, and E. Vanden-Eijnden, Nested stochastic simulation algorithm for chemical kinetic systems with multiple time scales, J. Comput. Phys., 221 (2007), pp. 158–180.
- [13] C. W. GARDINER, Handbook of Stochastic Methods, for Physics, Chemistry and the Natural Sciences, 3rd ed., Springer-Verlag, Berlin, 2004.
- [14] M. GIBSON AND J. BRUCK, Efficient exact stochastic simulation of chemical systems with many species and many channels, J. Phys. Chem. A, 104 (2000), pp. 1876–1889.
- [15] D. T. GILLESPIE, A general method for numerically simulating the stochastic time evolution of coupled chemical reactions, J. Comput. Phys., 22 (1976), pp. 403–434.
- [16] D. T. GILLESPIE, Exact stochastic simulation of coupled chemical reactions, J. Phys. Chem., 81 (1977), pp. 2340–2361.
- [17] D. T. GILLESPIE, The chemical Langevin equation, J. Chem. Phys., 113 (2000), pp. 297–306.
- [18] D. T. GILLESPIE, Approximate accelerated stochastic simulation of chemically reacting systems, J. Chem. Phys., 115 (2001), pp. 1716–1733.
- [19] D. T. GILLESPIE AND L. PETZOLD, Numerical simulation for biochemical kinetics, in System Modelling in Cellular Biology, Z. Szallasi, J. Stelling, and V. Periwal, eds., MIT Press, Cambridge, MA, 2006, pp. 331–354.
- [20] D. T. GILLESPIE, L. PETZOLD, AND Y. CAO, Comment on "Nested stochastic simulation algorithm for chemical kinetic systems with disparate rates" [J. Chem. Phys., 123 (2005), article 194107], J. Chem. Phys., 126 (2007), article 137101.
- [21] D. J. Higham, An algorithmic introduction to numerical simulation of stochastic differential equations, SIAM Rev., 43 (2001), pp. 525–546.
- [22] D. J. HIGHAM AND N. J. HIGHAM, MATLAB Guide, 2nd ed., SIAM, Philadelphia, 2005.
- T. G. Kurtz, Approximation of Population Processes, SIAM, Philadelphia, 1981.
- [24] N. LE NOVÉRE AND T. S. SHIMIZU, StochSim: Modelling of stochastic biomolecular processes, Bioinform., 17 (2001), pp. 575–576.
- [25] B. LEIMKUHLER AND S. REICH, Simulating Hamiltonian Dynamics, Cambridge University Press, Cambridge, UK, 2005.
- [26] H. LI, Y. CAO, L. PETZOLD, AND D. GILLESPIE, Algorithms and software for stochastic simulation of biochemical reacting systems, Biotechnology Progr., to appear.
- [27] T. Lu, D. Volfson, L. Tsimring, and J. Hasty, Cellular growth and division in the Gillespie algorithm, IEE Proc. Systems Biol., 1 (2004), pp. 121–128.
- [28] J. Martínez-Urreaga, J. Mira, and C. Gonzalez-Fernández, Introducing the stochastic simulation of chemical reactions. Using the Gillespie algorithm and MATLAB, Chem. Engrg. Educ., 37 (2003), pp. 14–19.
- [29] C. V. RAO AND A. P. ARKIN, Stochastic chemical kinetics and the quasi-steady-state assumption: Application to the Gillespie algorithm, J. Chem. Phys., 118 (2003), pp. 4999–5010.
- [30] C. V. RAO, D. M. WOLF, AND A. P. ARKIN, Control, exploitation and tolerance of intracellular noise, Nature, 420 (2002), pp. 231–237.

- [31] E. Renshaw, Modelling Biological Populations in Space and Time, Cambridge University Press, Cambridge, UK, 1991.
- [32] H. Salis and Y. Kaznessis, Accurate hybrid stochastic simulation of coupled chemical or biochemical reactions, J. Chem. Phys., 122 (2005), article 0541031–13.
- [33] H. Salis, V. Sotiropoulos, and Y. N. Kaznessis, Multiscale Hy3S: Hybrid stochastic simulation for supercomputers, BMC Bioinform., 7 (2006), p. 93.
- [34] H. E. SAMAD, M. KHAMMASH, L. PETZOLD, AND D. T. GILLESPIE, Stochastic modeling of gene regulatory networks, Internat. J. Robust Nonlinear Control, 15 (2005), pp. 691–711.
- [35] T. Schlick, Molecular Modeling and Simulation, Springer-Verlag, Berlin, 2002.
- [36] S. SCHNELL AND T. E. TURNER, Reaction kinetics in intracellular environments with macromolecular crowding: Simulations and rate laws, Progr. Biophys. Molecular Biol., 85 (2004), pp. 235–260.
- [37] T. E. TURNER, S. SCHNELL, AND K. BURRAGE, Stochastic approaches for modelling in vivo reactions, Comput. Biol. Chem., 28 (2004), pp. 165–178.
- [38] M. ULLAH, H. SCHMIDT, K.-H. CHO, AND O. WOLKENHAUER, Deterministic modelling and stochastic simulation of pathways using MATLAB, IEE Proc. Systems Biol., 153 (2006), pp. 53–60.
- [39] N. VAN KAMPEN, Stochastic Processes in Physics and Chemistry, 3rd ed., North-Holland, Amsterdam, New York, 2001.
- [40] D. J. WILKINSON, Stochastic Modelling for Systems Biology, Chapman & Hall/CRC, Boca Raton, FL, 2006.
- [41] W. M. Young and E. W. Elcock, Monte Carlo studies of vacancy migration in binary ordered alloys: I, Proc. Phys. Soc., 89 (1966), pp. 735–746.